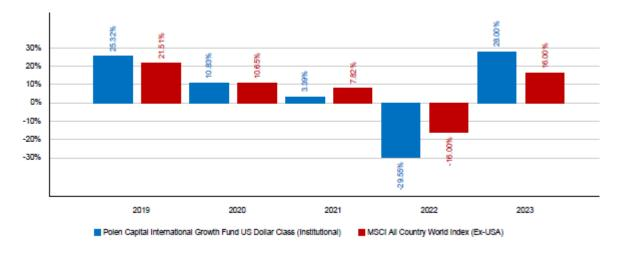
US Dollar Class (Institutional) (ISIN IE00BYWHD967) (the "Share Class")

PAST PERFORMANCE

This chart shows the fund's performance as the percentage loss or gain per year over the last 5 years against its benchmark. It can help you to assess how the fund has been managed in the past and compare it to its benchmark.



Past performance is not a reliable indicator of future performance. Markets could develop very differently in the future.

It can help you to assess how the fund has been managed in the past.

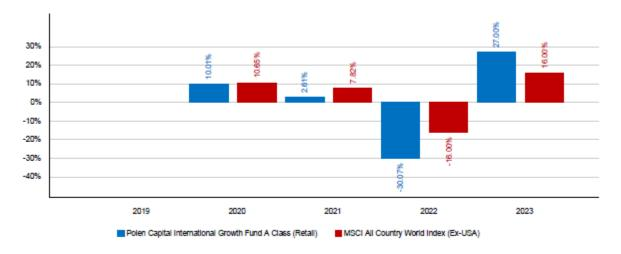
Performance is shown after deduction of ongoing charges. Any entry and exit charges are excluded from the calculation.

The Fund was launched on 31 December, 2018. This Share Class launched on 31 December, 2018. The value of the Fund is calculated in U.S. Dollars. The performance figures are calculated in U.S. Dollars.

A Class (Retail) (IE00BYWHDK70) (the "Share Class")

PAST PERFORMANCE

This chart shows the fund's performance as the percentage loss or gain per year over the last 4 years against its benchmark. It can help you to assess how the fund has been managed in the past and compare it to its benchmark.



Past performance is not a reliable indicator of future performance. Markets could develop very differently in the future.

It can help you to assess how the fund has been managed in the past.

Performance is shown after deduction of ongoing charges. Any entry and exit charges are excluded from the calculation.

The Fund was launched on 31 December, 2018. This Share Class launched on 16 April, 2019. The value of the Fund is calculated in U.S. Dollars. The performance figures are calculated in U.S. Dollars.

EUR Class (Institutional) (ISIN IE00BYWHDC96) (the "Share Class")

PAST PERFORMANCE

As the Share Class does not yet have performance for one complete calendar year, there is insufficient data to provide a useful indication of past performance in respect of the Share Class to investors.

GBP Class (Institutional) (ISIN IE00BYWHDF28) (the "Share Class")

PAST PERFORMANCE

As the Share Class does not yet have performance for one complete calendar year, there is insufficient data to provide a useful indication of past performance in respect of the Share Class to investors.

GBP Class (Institutional Unhedged) (ISIN IE00BYWHDM94) (the "Share Class")

PAST PERFORMANCE

As the Share Class does not yet have performance for one complete calendar year, there is insufficient data to provide a useful indication of past performance in respect of the Share Class to investors.

GBP Class (Institutional Unhedged Distributing) (ISIN IE00BYWHDN02) (the "Share Class")

PAST PERFORMANCE

As the Share Class does not yet have performance for one complete calendar year, there is insufficient data to provide a useful indication of past performance in respect of the Share Class to investors.

CHF Class (Institutional) (ISIN IE00BYWHDJ65) (the "Share Class")

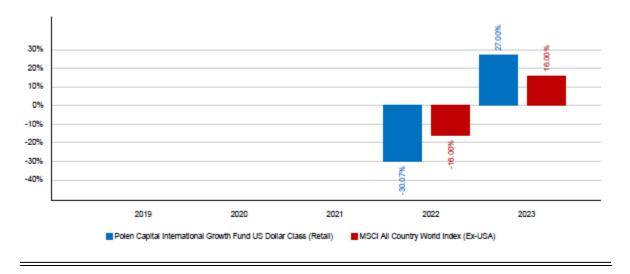
PAST PERFORMANCE

As the Share Class does not yet have performance for one complete calendar year, there is insufficient data to provide a useful indication of past performance in respect of the Share Class to investors.

US Dollar Class (Retail) (ISIN IE00BYWHDB89) (the "Share Class")

PAST PERFORMANCE

This chart shows the fund's performance as the percentage loss or gain per year over the last 2 years against its benchmark. It can help you to assess how the fund has been managed in the past and compare it to its benchmark.



Past performance is not a reliable indicator of future performance. Markets could develop very differently in the future.

It can help you to assess how the fund has been managed in the past.

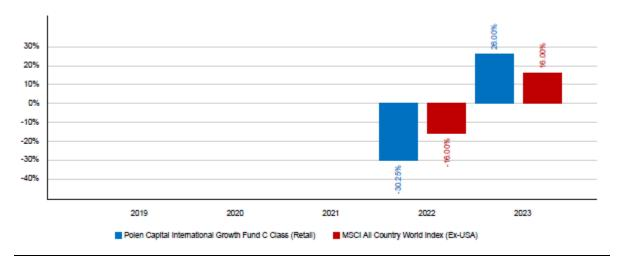
Performance is shown after deduction of ongoing charges. Any entry and exit charges are excluded from the calculation.

The Fund was launched on 31 December, 2018. This Share Class launched on 27 July, 2021. The value of the Fund is calculated in U.S. Dollars. The performance figures are calculated in U.S. Dollars.

C Class (Retail) (IE00BYWHDL87) (the "Share Class")

PAST PERFORMANCE

This chart shows the fund's performance as the percentage loss or gain per year over the last 2 years against its benchmark. It can help you to assess how the fund has been managed in the past and compare it to its benchmark.



Past performance is not a reliable indicator of future performance. Markets could develop very differently in the future.

It can help you to assess how the fund has been managed in the past.

Performance is shown after deduction of ongoing charges. Any entry and exit charges are excluded from the calculation.

The Fund was launched on 31 December, 2018. This Share Class launched on 15 October, 2021. The value of the Fund is calculated in U.S. Dollars. The performance figures are calculated in U.S. Dollars.

EUR Class (Retail) (ISIN IE00BYWHDD04) (the "Share Class")

PAST PERFORMANCE

As the Share Class does not yet have performance for one complete calendar year, there is insufficient data to provide a useful indication of past performance in respect of the Share Class to investors.

GBP Class (Retail) (ISIN IE00BYWHDG35) (the "Share Class")

PAST PERFORMANCE

As the Share Class does not yet have performance for one complete calendar year, there is insufficient data to provide a useful indication of past performance in respect of the Share Class to investors.

CHF Class (Retail) (ISIN IE00BYWHDH42) (the "Share Class")

PAST PERFORMANCE

As the Share Class does not yet have performance for one complete calendar year, there is insufficient data to provide a useful indication of past performance in respect of the Share Class to investors.