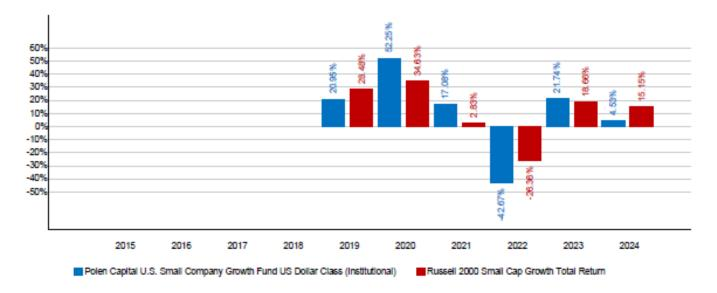
US Dollar Class (Institutional) (ISIN IE00BYWHB920) (the "Share Class")

PAST PERFORMANCE

This chart shows the fund's performance as the percentage loss or gain per year over the last 6 years against its benchmark. It can help you to assess how the fund has been managed in the past and compare it to its benchmark.



Past performance is not a reliable indicator of future performance. Markets could develop very differently in the future.

It can help you to assess how the fund has been managed in the past.

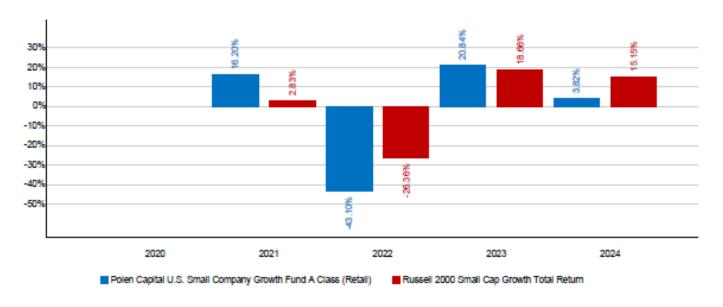
Performance is shown after deduction of ongoing charges. Any entry and exit charges are excluded from the calculation.

The Fund was created on 31 December, 2018. This Share Class launched on 31 December, 2018. The value of the Fund is calculated in U.S. Dollars. The performance figures are calculated in U.S. Dollars.

A Class (Retail) (ISIN IE00BYWHBP85) (the "Share Class")

PAST PERFORMANCE

This chart shows the fund's performance as the percentage loss or gain per year over the last 4 years against its benchmark. It can help you to assess how the fund has been managed in the past and compare it to its benchmark.



Past performance is not a reliable indicator of future performance. Markets could develop very differently in the future.

It can help you to assess how the fund has been managed in the past.

Performance is shown after deduction of ongoing charges. Any entry and exit charges are excluded from the calculation.

The Fund was created on 31 December, 2018. This Share Class launched on 9 September, 2020. The value of the Fund is calculated in U.S. Dollars. The performance figures are calculated in U.S. Dollars.

EUR Class (Institutional) (ISIN IE00BYWHBC56) (the "Share Class")

PAST PERFORMANCE

As the Share Class does not yet have performance for one complete calendar year, there is insufficient data to provide a useful indication of past performance in respect of the Share Class to investors.

GBP Class (Institutional) (ISIN IE00BYWHBK31) (the "Share Class")

PAST PERFORMANCE

As the Share Class does not yet have performance for one complete calendar year, there is insufficient data to provide a useful indication of past performance in respect of the Share Class to investors.

GBP Class (Institutional Unhedged) (ISIN IE00BYWHBR00) (the "Share Class")

PAST PERFORMANCE

As the Share Class does not yet have performance for one complete calendar year, there is insufficient data to provide a useful indication of past performance in respect of the Share Class to investors.

GBP Class (Institutional Unhedged Distributing) (ISIN IE00BYWHBS17) (the "Share Class")

PAST PERFORMANCE

As the Share Class does not yet have performance for one complete calendar year, there is insufficient data to provide a useful indication of past performance in respect of the Share Class to investors.

CHF Class (Institutional) (ISIN IE00BYWHBN61) (the "Share Class")

PAST PERFORMANCE

As the Share Class does not yet have performance for one complete calendar year, there is insufficient data to provide a useful indication of past performance in respect of the Share Class to investors.

US Dollar Class (Retail) (ISIN IE00BYWHBB40) (the "Share Class")

PAST PERFORMANCE

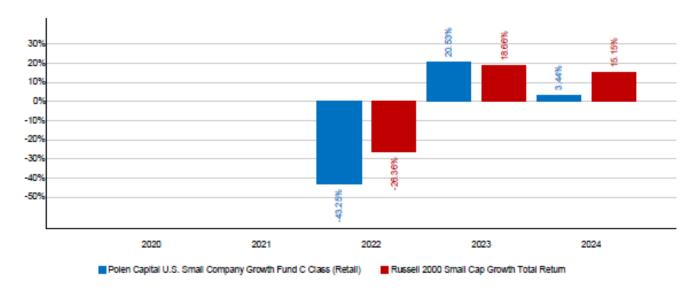
As the Share Class does not yet have performance for one complete calendar year, there is insufficient data to provide a useful indication of past performance in respect of the Share Class to investors.

C Class (Retail) (IE00BYWHBQ92) (the "Share Class")

PAST PERFORMANCE

PAST PERFORMANCE

This chart shows the fund's performance as the percentage loss or gain per year over the last 3 years against its benchmark. It can help you to assess how the fund has been managed in the past and compare it to its benchmark.



Past performance is not a reliable indicator of future performance. Markets could develop very differently in the future.

It can help you to assess how the fund has been managed in the past.

Performance is shown after deduction of ongoing charges. Any entry and exit charges are excluded from the calculation.

The Fund was created on 31 December, 2018. This Share Class launched on 25 May, 2021. The value of the Fund is calculated in U.S. Dollars. The performance figures are calculated in U.S. Dollars.

EUR Class (Retail) (ISIN IE00BYWHCN37) (the "Share Class")

PAST PERFORMANCE

As the Share Class does not yet have performance for one complete calendar year, there is insufficient data to provide a useful indication of past performance in respect of the Share Class to investors.

GBP Class (Retail) (ISIN IE00BYWHBL48) (the "Share Class")

PAST PERFORMANCE

As the Share Class does not yet have performance for one complete calendar year, there is insufficient data to provide a useful indication of past performance in respect of the Share Class to investors.

CHF Class (Retail) (ISIN IE00BYWHBM54) (the "Share Class")

PAST PERFORMANCE

As the Share Class does not yet have performance for one complete calendar year, there is insufficient data to provide a useful indication of past performance in respect of the Share Class to investors.